Combined Application Form (for in-principle project approval)

User Manual V 1.0

### Contents

1.	Introduction	3
2.	Home page	3
3.	Investor Login	3
3.1.	Investor Dashboard	4
3.2.	Add New Project	5
3.3.	Guidelines	7
4.	Combined Application Form	7
4.1.	Company Details	8
4.2.	Authorized & Promoter Details	10
4.3.	Proposed Project Details	13
4.4.	Project Finance	16
4.5.	Project Requirements	18
4.6.	Supporting Documents	24
4.7.	Payment	28
4.8.		
4.9.		

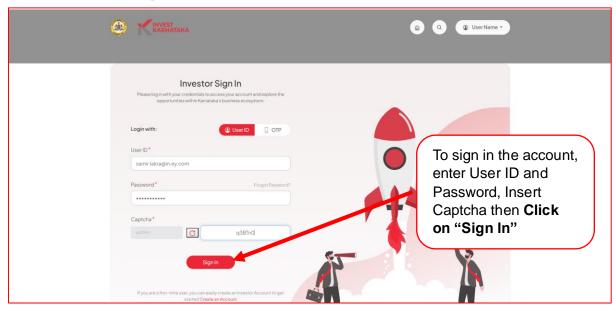
#### 1. Introduction

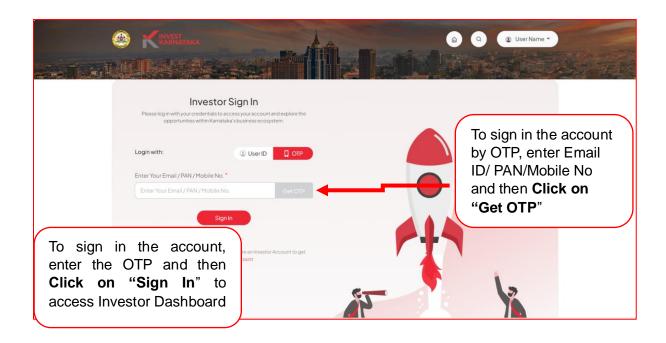
- This document outlines the features and functionalities of the Combined Application Form (CAF) that an investor needs to fill for establishing new industrial units in Karnataka, as well as for the expansion, diversification, and modernization of existing industrial units in the state.
- It details the CAF application process, including submission and processing by officials at both the state and district offices and by relevant (SHLCC/SLSWCC/DLSWCC) clearance committees. Additionally, it covers key activities related to CAF approvals, such as amendments, recording government orders, scheduling meetings for approvals, ratifications, appeals, application withdrawals, and cancellations.

## 2. Home page

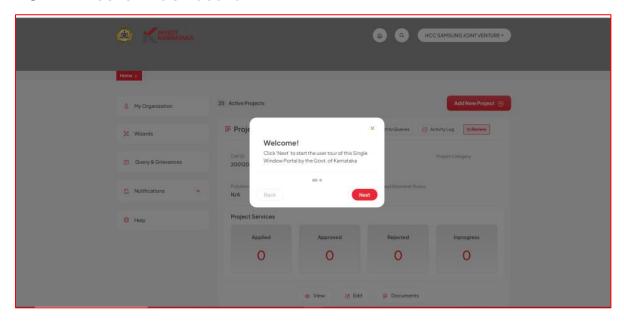


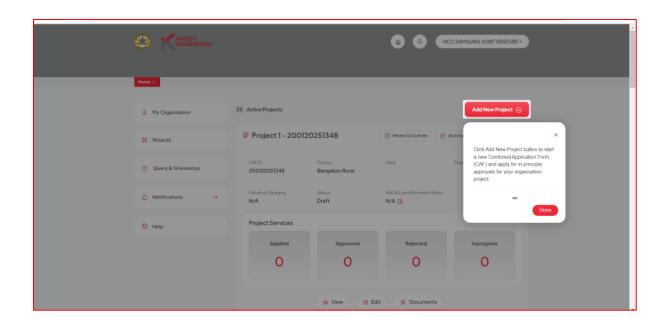
## 3. Investor Login



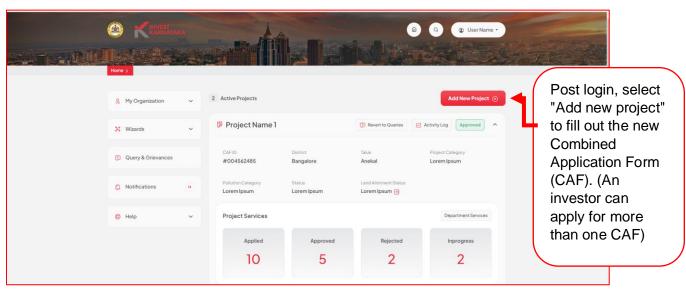


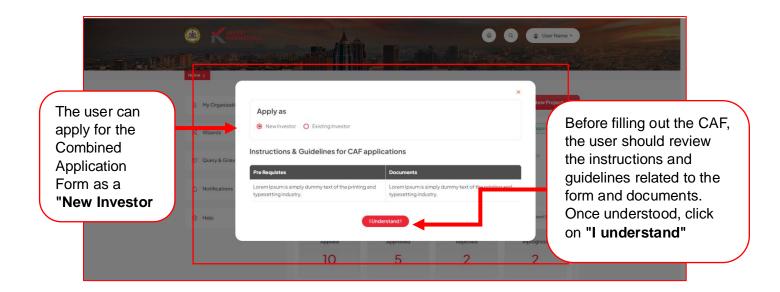
### 3.1. Investor Dashboard

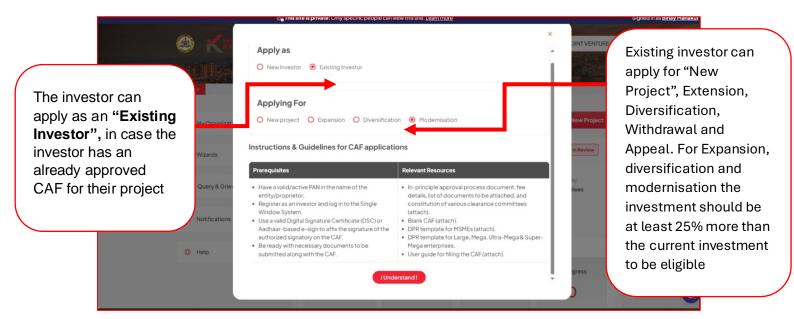


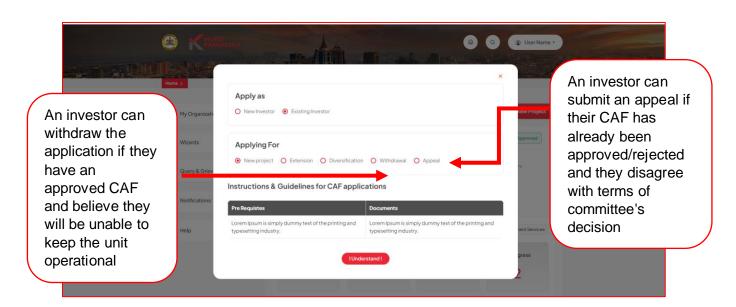


## 3.2. Add New Project

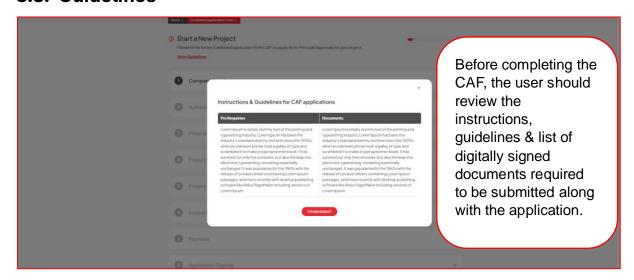






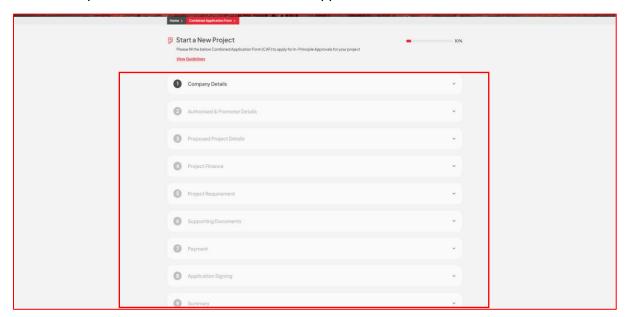


### 3.3. Guidelines

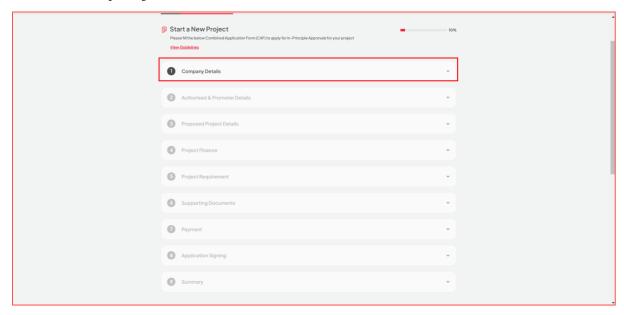


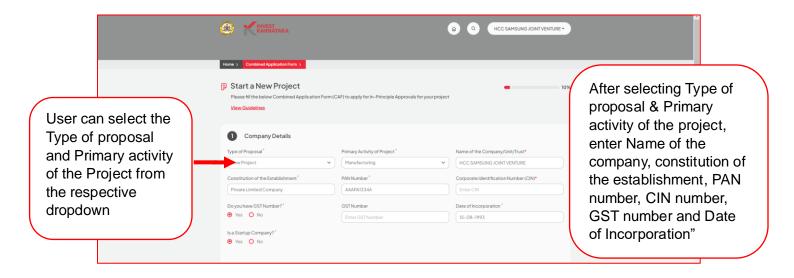
# 4. Combined Application Form

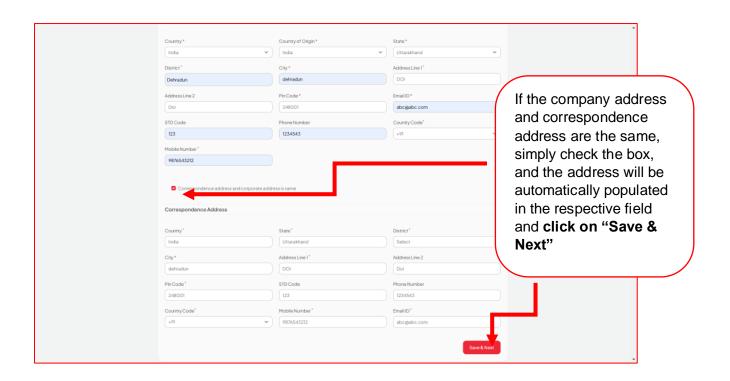
• The Combined Application Form consists of 9 sections and the investor must complete all the sections to submit the application.

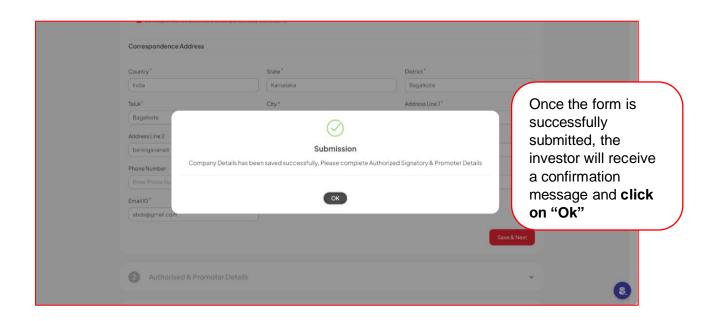


## 4.1. Company Details

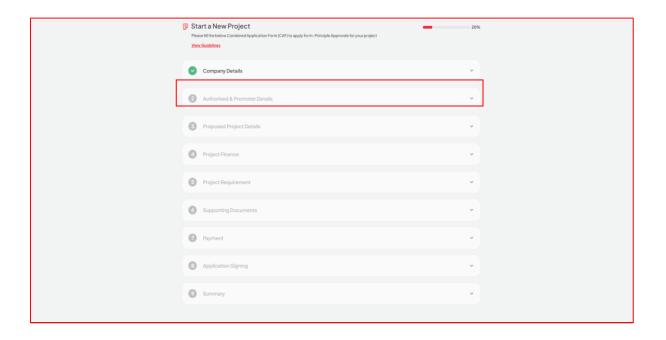


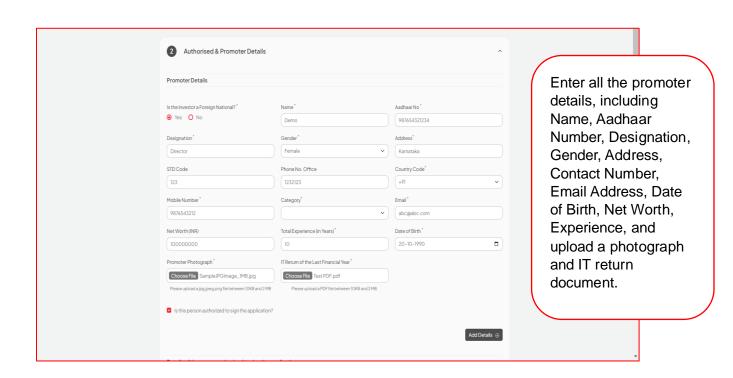




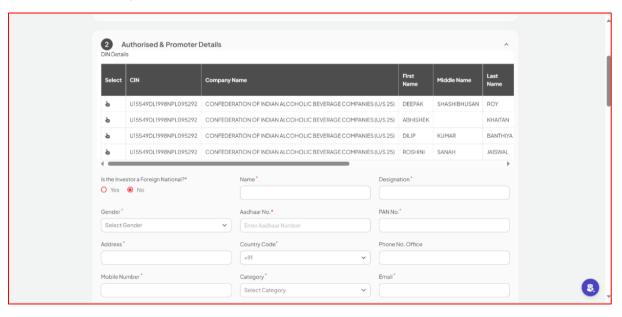


## 4.2. Authorized Signatory & Promoter Details

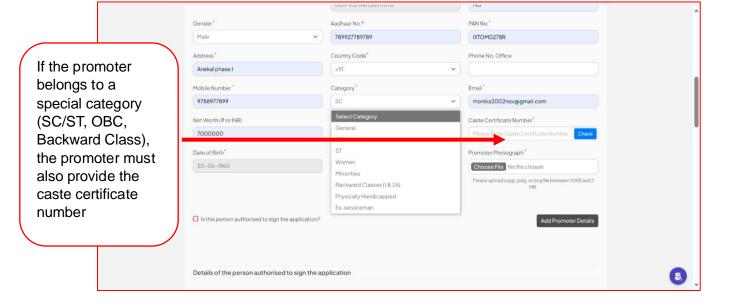


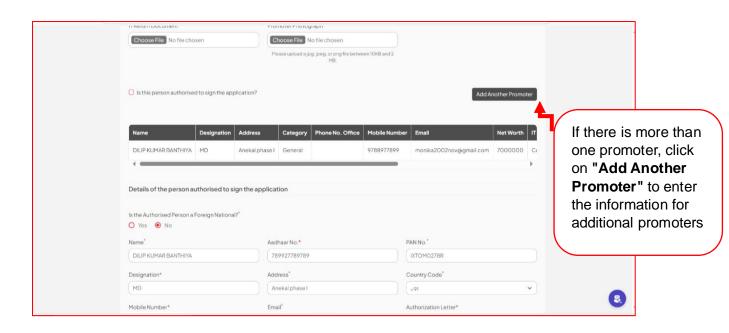


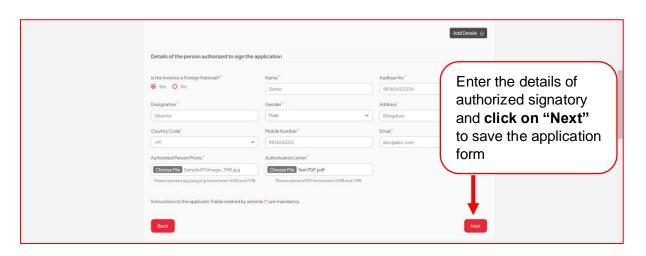
**Note:** The DIN details are automatically populated based on the CIN number validation provided in the company detail section. The investor can choose an authorized person from the list of DIN details. Upon selection, the name and date of birth of the authorized person will be automatically populated.

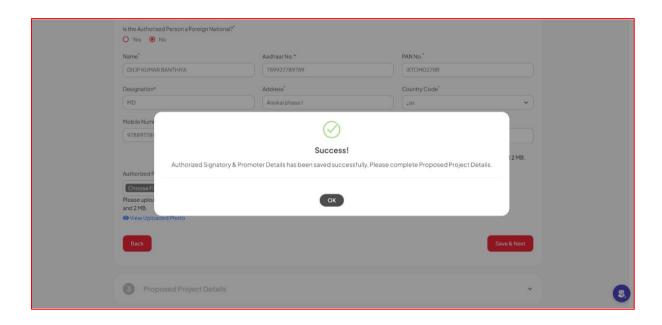


Note: Please refer 1

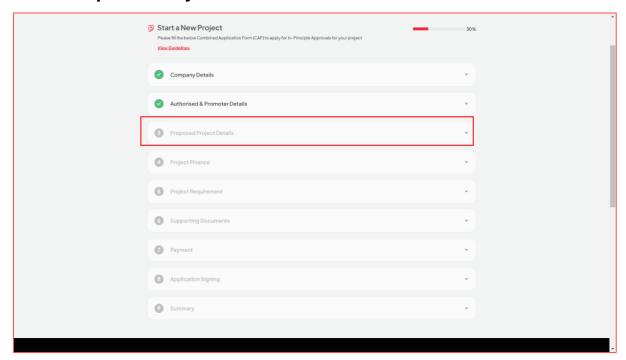


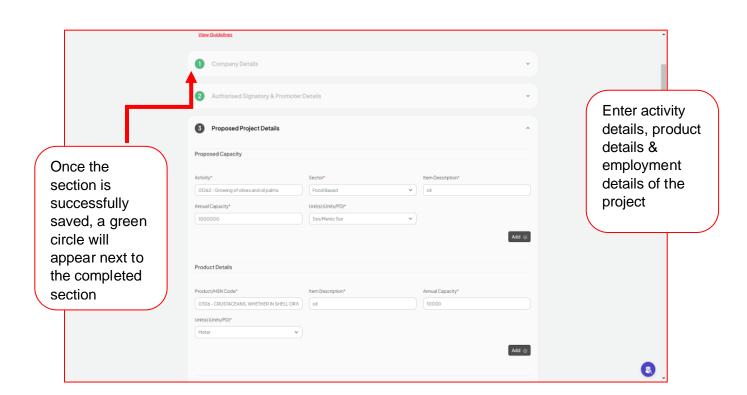


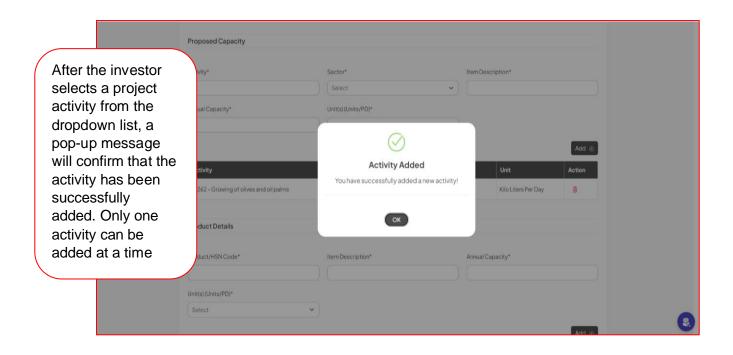


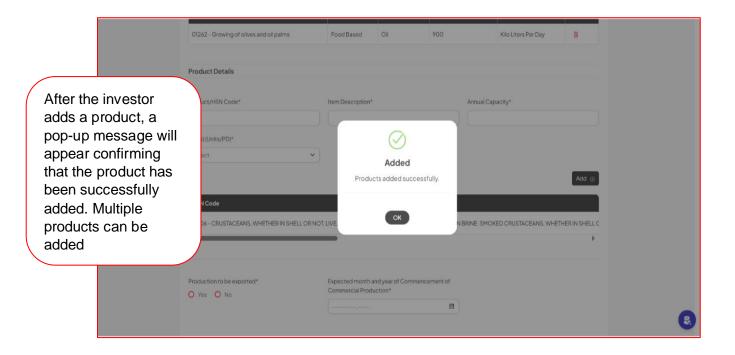


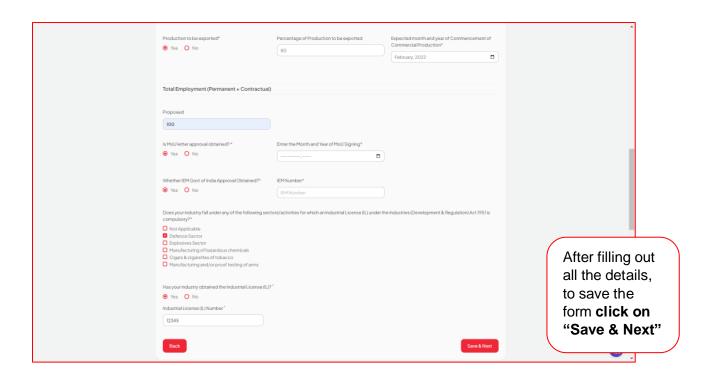
# 4.3. Proposed Project Details

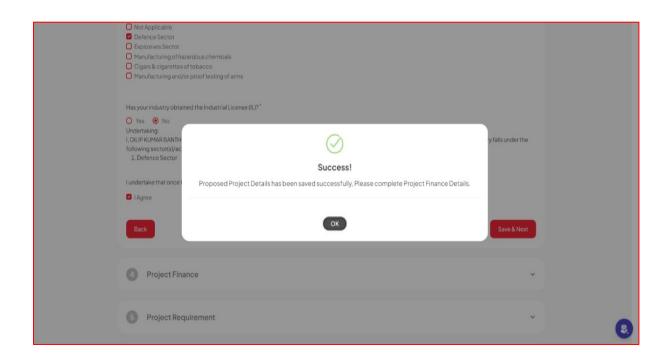




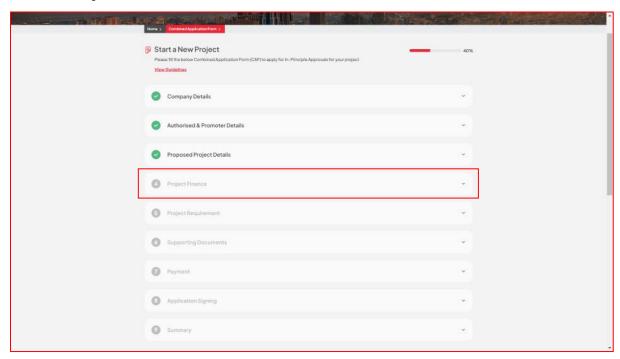






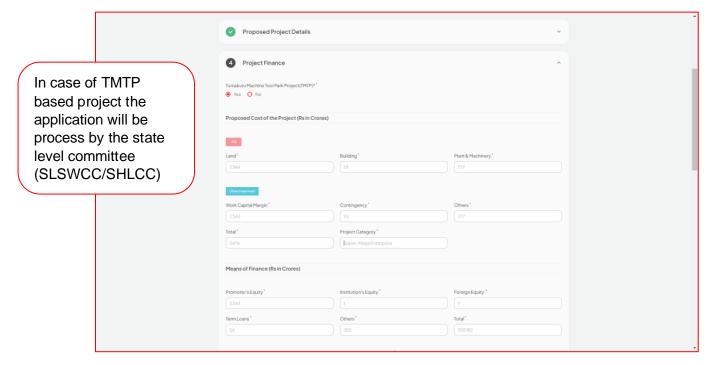


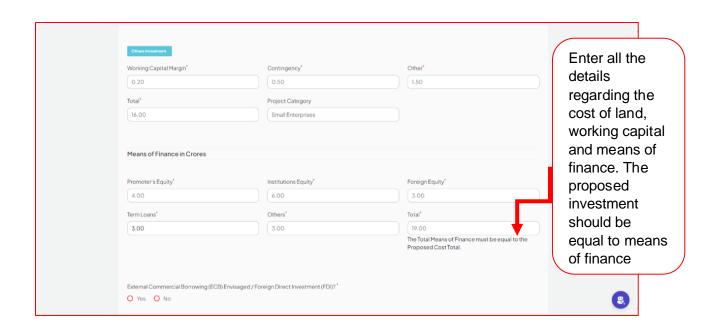
## 4.4. Project Finance



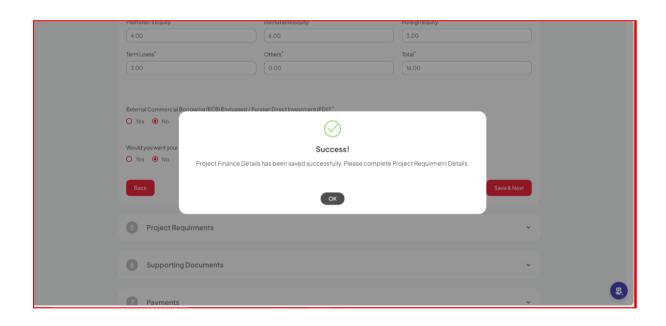
### Note:

- If the investment is less than 15 Cr, the application will be processed by the DLSWCC.
- If the investment is between 15 Cr and 500 Cr, the application will be processed by the SLSWCC.
- If the investment exceeds 500 Cr, the application will be processed by the SHLCC.

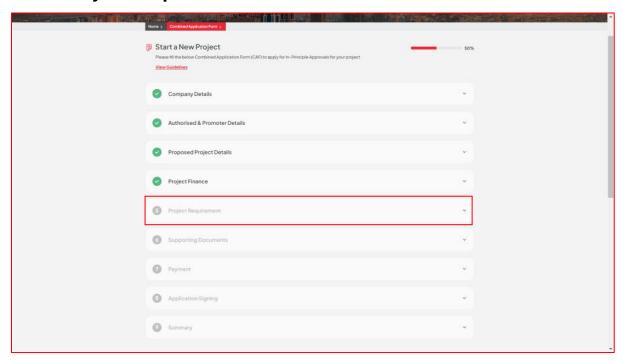






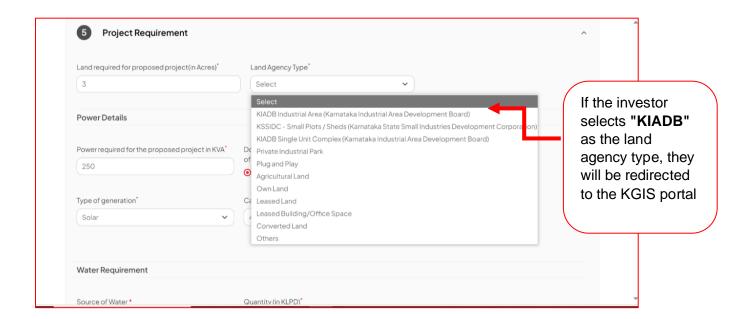


### 4.5. Project Requirements



#### Note:

- There are two types of land agencies: 1. KIADB 2. Non-KIADB. If the investor selects the KIADB land type, they will be redirected to the KGIS portal, where they can choose three priority land parcels, which will then be populated in the form
- For non-KIADB land, select the district, taluk, hobli and village, enter the survey number, and click the search icon. This will show the available lands under the survey number in the land code dropdown

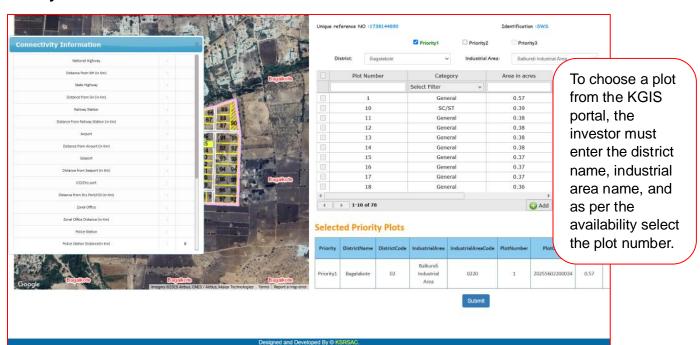


#### **KGIS Portal**

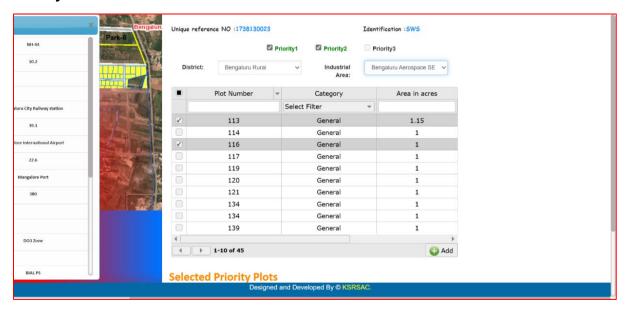
### Note:

• The investor must select the plot based on the priority levels: Priority 1, Priority 2, and Priority 3

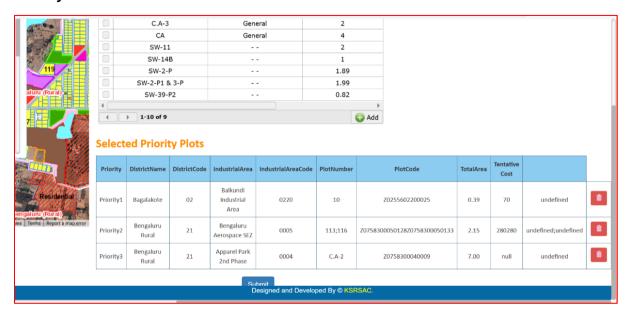
#### **Priority 1:**

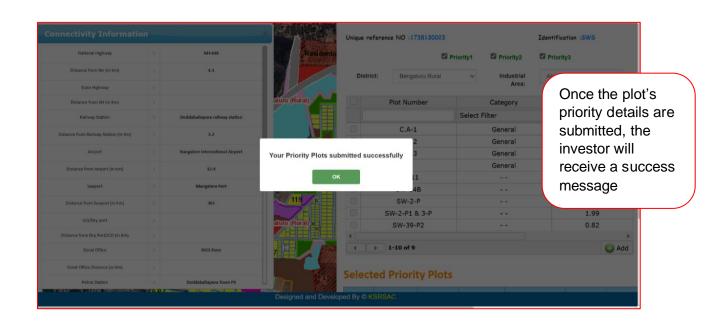


#### **Priority 2:**



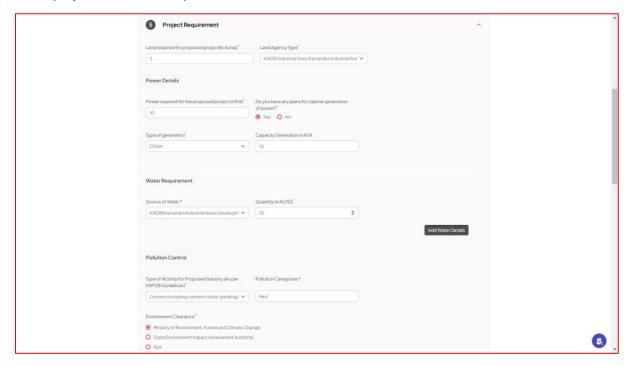
### **Priority 3:**



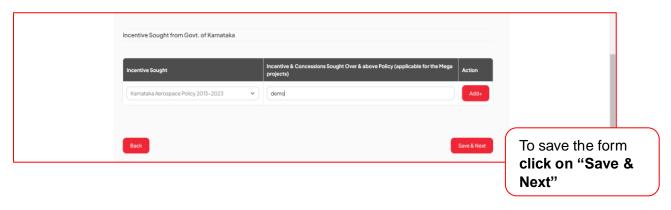


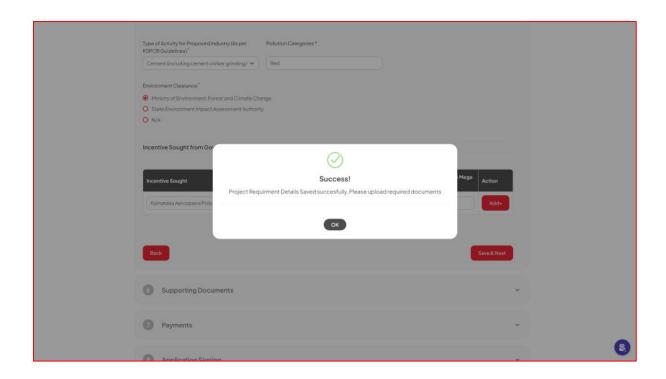
### Note:

Once the priority plot details are successfully submitted in the **KGIS portal**, submitted details will be displayed on the SWS portal

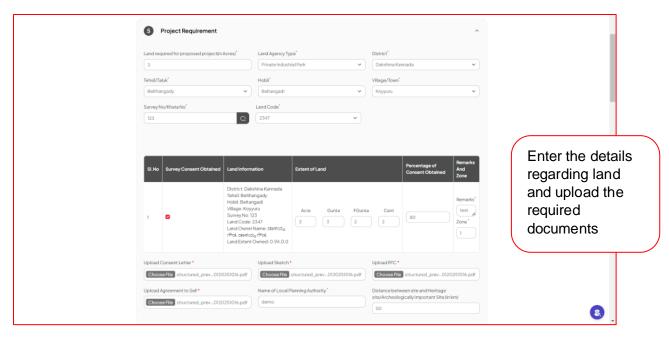


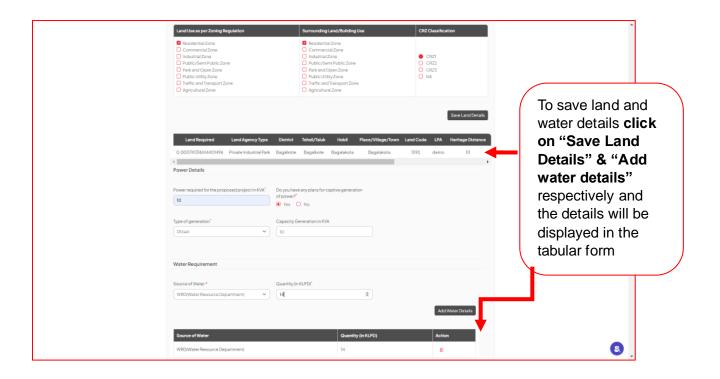
**Note:** If the total investment exceeds 1000 Cr, the investor will be required to specify any special incentive they are seeking from the Government of Karnataka

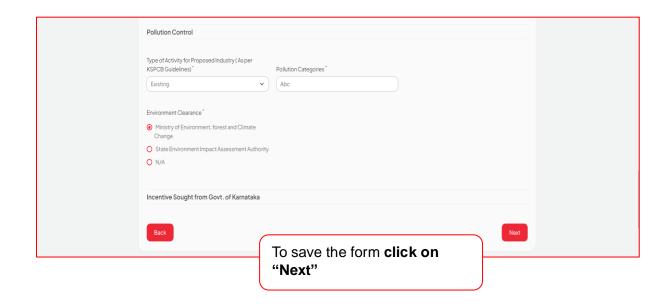




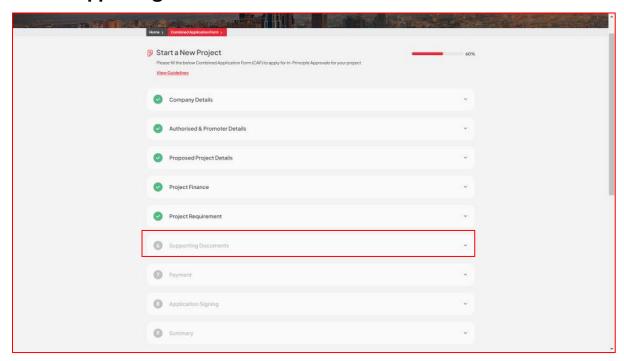
**Note:** If it is non KIADB land, choose the Land Agency Type, District, Tehsil, Hobli, Village, and Survey Number. To select the Land Code, click the search button next to the Survey Number

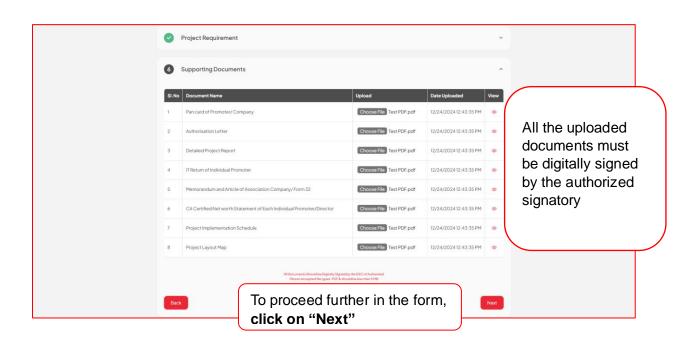


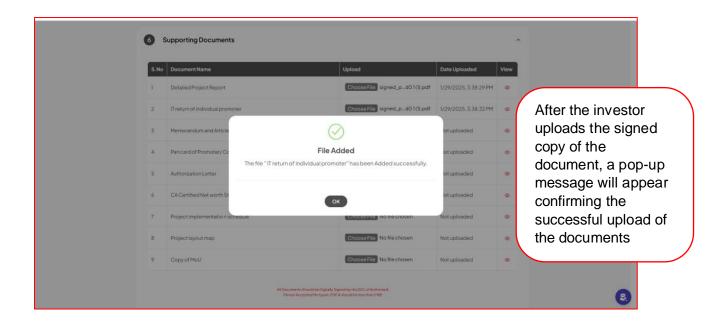


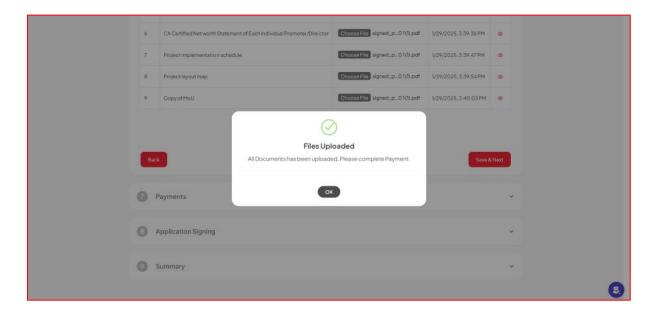


## 4.6. Supporting Documents









# The following is a list of documents required to complete the CAF:

Docume nt Name	Docu ment List Prop rietry	Partn ershi p Firm	Privat e secto r under taking Publi c Limit ed Comp	Privat e secto r under taking Privat e Limit ed Comp any	Joint Secto r Under taking	Coop erativ e Under taking	Publi c Secto r Under taking	One Pers on Com pany	Sect ion 8 Com pany	L L P	Tr us t	Oth ers (Ple ase Spe cify )
Brief note on the present activities of the company	М	М	М	М	М	М	М	М	М	M	M	М
Project layout map	М	М	М	М	М	М	М	М	М	М	М	М
Project impleme ntatio n schedule	М	М	М	М	М	М	М	М	М	М	М	М
Detailed Project Report	М	М	М	М	М	М	М	М	М	М	М	М
IT return of individua l promoter	М	М	М	М	М	М	М	М	М	М	М	NA
CA Certified Net worth Stateme nt of Each Individua l Promoter /Director	М	М	М	М	М	М	М	М	М	M	М	NA

Pan card of Promoter / Compan	М	M	М	М	M	М	М	М	М	M	M	NA
Audited Account Report Of The concern	M If BS >y ear els e N M	M If BS >y ear els e N M	M If BS >y ear els e N M	M If B S > y e ar el s e N M	M If BS >y ea r el s e N M	NA						
Partners hip deed/ Registrat ion of Firms	NA	М	NA	NA	NA	NA	NA	NA	NA	N A	N A	NA
Incorpor ation certificat e issued by ROC	NA	NA	М	М	М	NA	М	М	М	M	N A	NA
Memora ndum and Article of Associati on Compan y/For m	NA	NA	М	М	М	NA	М	М	М	М	N A	NA
CA Certified Net worth Stateme nt of the Compan y	NA	M If BS> year else NM	M If BS> year else NM	M If B S y e ar el s	M If BS > ye ar el se N M	М						

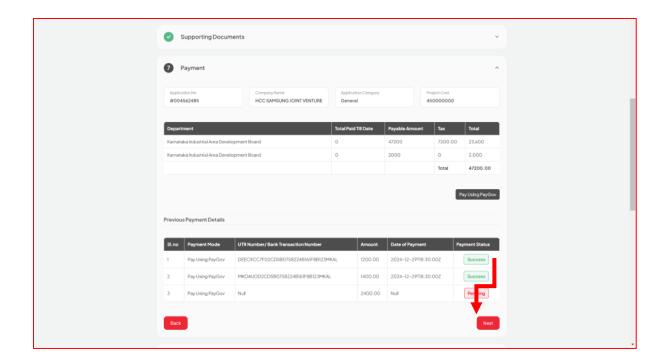
										e N M		
Authoriz ation Letter	М	М	М	М	М	М	М	М	М	М	М	NA
Registrat ion Certificat e of Co- Operativ e Society/T rust	NA	NA	NA	NA	NA	М	NA	NA	NA	N A	M	NA
Society By Law	NA	NA	NA	NA	NA	М	NA	NA	NA	N A	М	NA

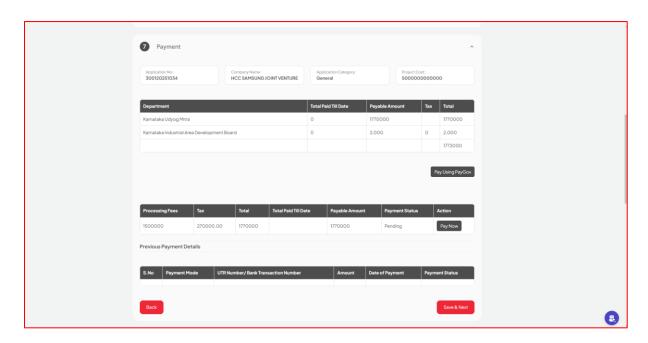
# 4.7. Payment

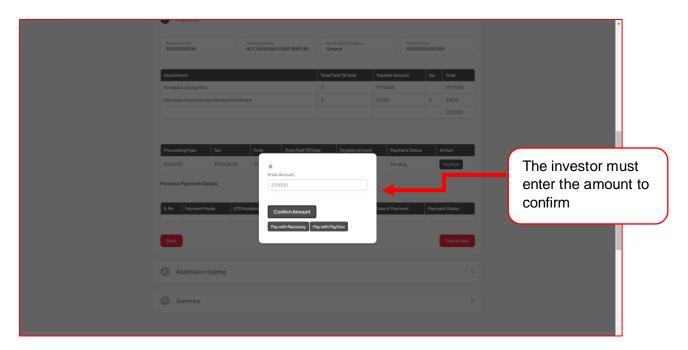
None )	Combant Against Com 2	
Plea	art a New Project sase fit the ballow Combined Application Form (CAF) to apply for in-Principle Approvals for your project ex Guidelines	70%
•	Company Details	( <b>Y</b> )
•	Authorised & Promoter Details	¥
•	Proposed Project Details	2. <b>4</b>
•	Project Finance	
•	Project Requirement	( <b>*</b> )
•	Supporting Documents	) <b>Y</b> .
0	Payment	~
0	ApplicationSigning	
0	Summary	v

#### Note:

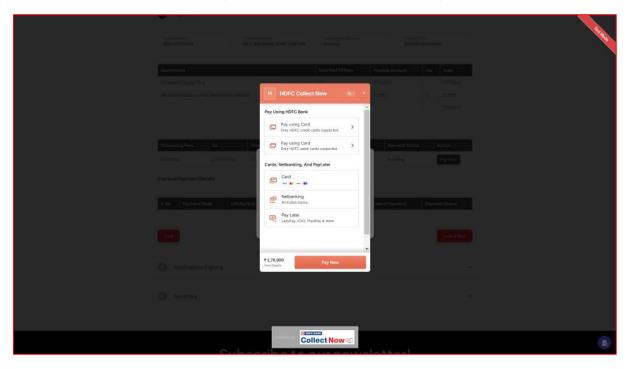
- In case the source of Land is KIADB, a fee of Rs 2000 will be charged from the investor in addition to the CAF application fees. The investor will have the option to pay the fees using PayGov payment gateway
- In case the source of Land is Non KIADB, the investor will have the option to pay the application fees (calculated based on the social category¹ of the unit & the investment) using PayGov or HDFC/ Razorpay payment gateway



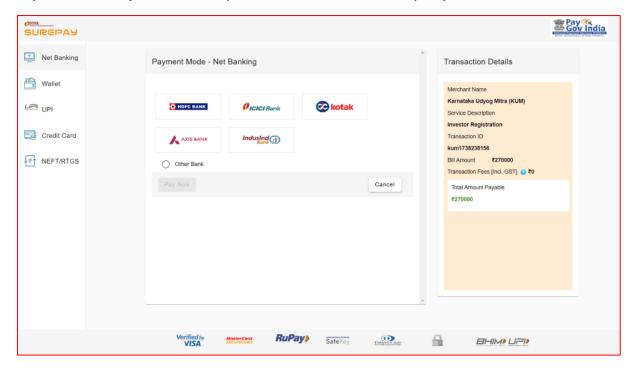




#### Payment Gateway for investors (whose land source is non KIADB): HDFC/Razorpay/PayGov



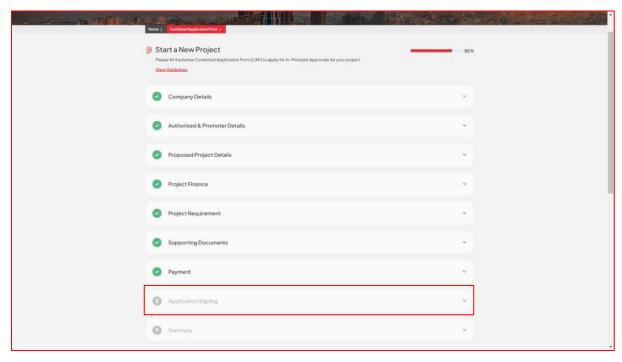
#### Payment Gateway for investors (whose land source is KIADB): PayGov



# The fees applicable for the CAF application, based on the investment, are listed below:

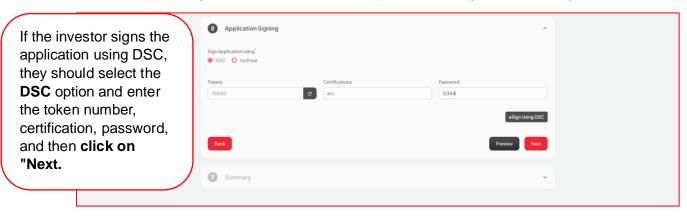
Project Cost	For General Category (With Tax) in Rs.	For SC/ST, Women, Minorities, Backward classes (1 & 2A), Physically challenged, Ex-Servicemen Category Entrepreneurs (With out tax) In Rs.
Up to 1 Cr	Rs.1,180	Rs.590
above 1 Cr up to 5 Cr	Rs.2,360	Rs.1,180
above 5 Cr up to 10 Cr	Rs.5,900	Rs.2,950
above 10 Cr up to		
14.99 Cr	Rs.11,800	Rs.5,900
Projects above Rs.15 Cr and up to Rs.30 Cr	Rs.23,600	Rs.11,800
Projects above Rs.30 Cr and up to Rs.50 Cr	Rs.47,200	Rs.23,600
Projects above Rs.50	13.47,200	113.23,000
Cr and up to Rs.100 Cr	Rs.1,18,000	Rs.59,000
Projects above Rs.100 Cr and up to Rs.250 Cr	Rs.2,36,000	Rs.1,18,000
Projects above Rs.250		
Cr and up to Rs.500 Cr	Rs.3,54,000	Rs.1,77,000
Projects above Rs.500 Cr and up to Rs.1,000		
Cr	Rs.5,31,000	Rs.2,65,000

## 4.8. Application Signing



#### Note:

The investor can sign the application in two ways: either using DSC or through Aadhar



If the investor signs the application using Aadhaar, they should select the Aadhaar option and provide their consent and then click on "Next.

Sign Application Signing

Application Signing

Sign Application Lising\*

OSC Auchiar

Authenticate myself using the Aadhaar-based authentication system and provide my Aadhaar number/VID/JUD Token along with One-Time Pin (OTF)/Time-based One-Time Pin word (TOTF) data for the purpose of e-signing. I understand that the OTF/TOTF provide will be used solely for authenticating my identity via the Aadhaar Authentication system and to obtain my a-KYC through the Aadhaar e-KYC service for the exclusive purpose of e-signing.\*

Next

Summary

Sign Application Lising\*

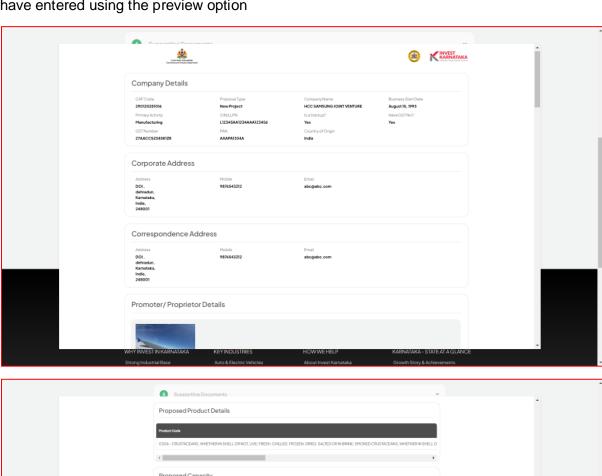
OSC Auchiar

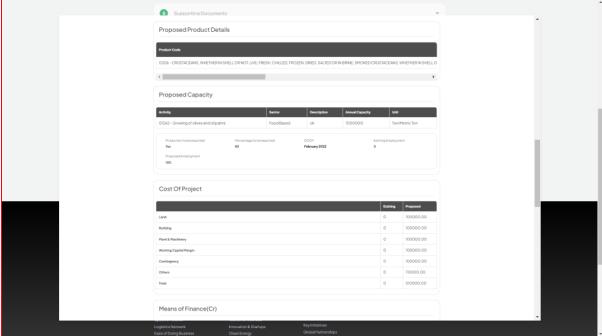
Authentication system and provide my Aadhaar number/VID/JUD Token along with One-Time Pin (OTF)/Time-based One-Time Pin (OTF)

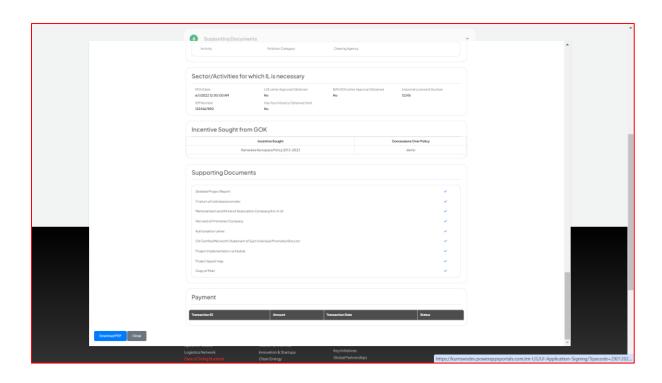
## **Preview**

#### Note

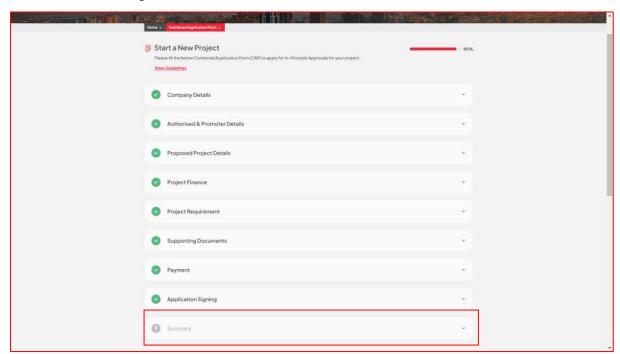
Before submitting the combined application form, the investor can review the details they have entered using the preview option



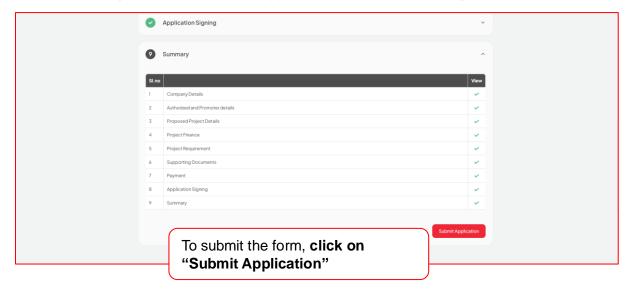


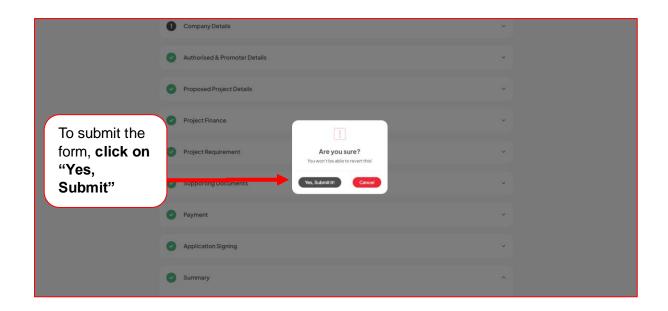


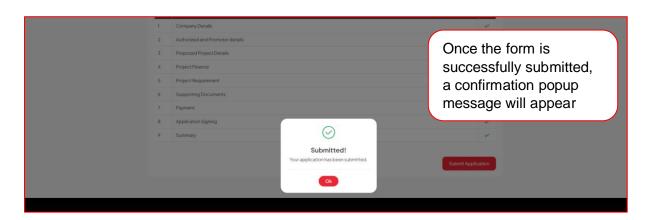
# 4.9. Summary

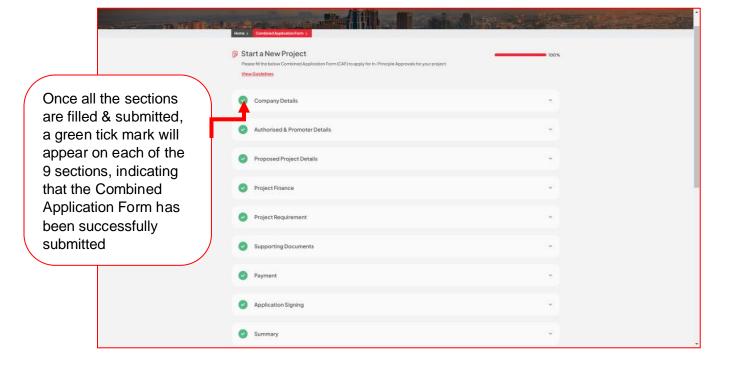


The full summary of all the Combined Application Forms completed by the investor









<sup>1</sup> For a unit to be classified as an "SC" unit, all promoters must belong to the SC category. If the promoters belong to a mix of other social categories, the unit will be classified under the general category. The application fees will be determined based on the unit's social category.